How to Use Chelsea

Biggest Frustration with Chesea = Not Getting a Tee Time Here are the most common reasons:

- Bad request requested a course that was closed
- □ Included a guest in your request homeowners have priority
- Only asked for 1 course (no second or third preference)
- □ Too many linked foursomes not enough contiguous openings
- Requested the busiest days although overflows happen on any day of the week, Mondays, Wednesdays and Fridays have the highest overflows.
- Selected Course priority rather than Time priority

How Chelsea Works

Method for equitably allocating tee times.

Tee sheet placement based on points:

- Placement points assigned when your name is put on a tee sheet
- Prime time points assigned if your tee time is at a time where you
 can reasonably complete your desired number of holes
- End of day points are assigned when you actually play

Groups with the lowest <u>average</u> number of points get first priority.

(Linked groups are assigned the average points across the all the groups in that are linked.)

How Chelsea Works (2)

- Groups are assigned tee times based on their preferred courses and time of day.
 If time preference, system looks for a time within 2 hours of your
- preference across all three courses.
- ☐ If course preference, system looks for a time on your preferred course. Unless you are only willing to play that course or not play at all, you should choose time preference.

A "successful" request is one that gives you a tee time that allows you to complete your desired number of holes.

How Chelsea Points are assigned

Points are based on an 11 day window:

- Look back Points: Placement, Prime Time and End of Day points are totaled for the 7 days prior to tee sheet release.
- Look Forward Points: Placement points are totaled for the next four days (the days for which tee sheets have been released.
- Each player's look back and look forward points are totaled. Chelsea ranking is based on the average of the players in the group. If a request includes linked groups, the average is across all players in the linked groups.

Prime time is defined as the period from the first tee time of the day until twilight.

The Goal is Efficiency

- Unfortunately, during high season, we have more people wanting to play than we have golf course capacity.
- The goal of golf operations is to accommodate as many
 homeowners as possible, subject to providing time for adequate
 maintenance to keep the golf courses in the condition we expect.

How Chelsea Assigns Tee Times

Tee Sheet			1	0 Requests	s with the L	owest Ave	rage Points	
						# of	Diff between request	
Time	Group#		Group#	Avg points	Time	Groups	and assigned time	
7:30 AM			/1	4	8:02	1	0	
7:38 AM			2	4.2	9:06	1		
7:46 AM		/	3	5	9:06	1		
7:54 AM			4	6.5	8:34	1		
8:02 AM	1		5	7	7:54	1		
8:10 AM			6	7.2	7:38	1		
8:18 AM			7	7.5	8:18	1		
8:26 AM			8	8	8:02	1		
8:34 AM			9	8.1	9:06	2		
8:42 AM			10	8.2	7:38	3		
8:50 AM			Group	with lo	wost av	orago r	ooints gets firs	t nick so
8:58 AM			_				Joints gets ins	it pick, so
9:06 AM			they ge	et their	desired	l time		
9:14 AM			. 0					
9:22 AM								
9:30 AM			(Hypoth	etical, s	implifie	d tee tir	ne assignments	. Assumes
9:38 AM			1 course	e. assign	ment ba	sed onl	y on time requ	est for the
9:46 AM				,			' '	
9:54 AM			to grou	ps with	the lowe	est avera	age Chelsea poi	nts.)
10:02 AM								

How Chelsea Assigns Tee Times (2)

Tee Sheet	10 Requests with the Lowest Average Points							
			•			Diff between		
						request and		
Time Group#		Group#	Avg points	Time	# of Groups	assigned time		
7:30 AM		1	4	8:02	1	0		
7:38 AM		2	4.2	9:06	1	0		
7:46 AM		3	5	9:06	1			
7:54 AM		4	6.5	8:34	1			
8:02 AM	1	5	7	7:54	1			
8:10 AM		6	7.2	7:38	1			
8:18 AM		7	7.5	8:18	1			
8:26 AM		8	8	8:02	1			
8:34 AM		9	8.1	9:06	2			
8:42 AM		10	8.2	7:38	3			
8:50 AM								
8:58 AM	[
9:06 AM	2		Group	with nex	xt lowest	average		
9:14 AM			noint	s gets sec	ond pick,	and		
9:22 AM			-	_	•			
9:30 AM			tney §	get their (desired ti	me		
0.00 444								

How Chelsea Assigns Tee Times (3)

Tee Sheet			10	10 Requests with the Lowest Average Points						
							Diff between			
							request and			
Time	Group#		Group	# Avg points	Time	# of Groups	assigned time			
7:30 AM			1	4	8:02	1	0			
7:38 AM			2	4.2	9:06	1	0			
7:46 AM			β	5	9:06	1	-8 mins			
7:54 AM			4	6.5	8:34	1				
8:02 AM		1	5	7	7:54	1				
8:10 AM			6	7.2	7:38	1				
8:18 AM			7	7.5	8:18	1				
8:26 AM			8	8	8:02	1				
8:34 AM			9	8.1	9:06	2				
8:42 AM			10	8.2	7:38	3	3			
8:50 AM										
8:58 AM		3								
9:06 AM		2		Group	with 3rd	llowest	average po	ints		
9:14 AM				•			•			
9:22 AM				asked I	or a tim	e alread	y taken, so	triey		
9:30 AM				get the	closest	time ava	ailable.			
9:38 AM				And so	on					
9:46 AM				/ tild 30	011					
9:54 AM										
10:02 AM										
10:10 AM										

What About Linked Requests?

Tee Sheet		10	10 Requests with the Lowest Average Points						
						Diff between			
						request and			
Time Group#		Group #	Avg points	Time	# of Groups	assigned time			
7:30 AM		1	4	8:02	1	0			
7:38 AM	6	2	4.2	9:06	1	0			
7:46 AM		3	5	9:06	1	-8 mins			
7:54 AM	5	4	6.5	8:34	1	0			
8:02 AM	1	5	7	7:54	1	0			
8:10 AM		6	7.2	7:38	1	0			
8:18 AM	6	7	7.5	8:18	1	0			
8:26 AM		8	8	8:02	1	+8 mins			
8:34 AM	4	P	8.1	9:06	2	+40 mins			
8:42 AM	8	10	8.2	7:38	3				
8:50 AM									
8:58 AM	Z	Grou	p 9 linked	2 fours	omes. Th	ne closest sp	ot with 2		
9:06 AM	2		•			ter than the			
9:14 AM	9	aujac	ent times	3 13 40 111	illutes la	lei tiiaii tiie	request.		
9:22 AM									
9:30 AM									
9:38 AM									
9:46 AM									

What About Linked Requests? (2)

					_	1	
Tee Sheet		10 I	Requests w	ith the Lov	west Avera	ge Points	
						Diff between	
					# of	request and	
Time Group#		Group #	Avg points	Time	Groups	assigned time	
7:30 AM		1	4	8:02	1	0	
7:38 AM	6	2	4.2	9:06	1	0	
7:46 AM		3	5	9:06	1	-8 mins	
7:54 AM	5	4	6.5	8:34	1	0	
8:02 AM	1	5	7	7:54	1	0	
8:10 AM		6	7.2	7:38	1	0	
8:18 AM	6	7	7.5	8:18	1	0	
8:26 AM		8	8	8:02	1	+8 mins	
8:34 AM	4	9	8.1	9:06	2	+40 mins	
8:42 AM	8	10	8.2	7:38	3	+1hour, 52 mins	
8:50 AM							
8:58 AM	3	Group	10 linke	ed 4 fou	rsomes.	. The closes	t s
9:06 AM	2	adiace	nt time	s is alm	nst 2 ha	urs later tha	n
9:14 AM	9	_		יוווו כו כ	03t Z 110	ars rater tha	11
9:22 AM		reques	st.				
9:30 AM 1	0	Th	o moro	fource	mac 1:0	u link the	ha
9:38 AM		I II	emore	jourso	riies yo	u link, the	ric
9:46 AM		it i.	s to get	a tee	time.		
9:54 AM			J				
10:02 AM							
10:10 AM							

How to get tee time:

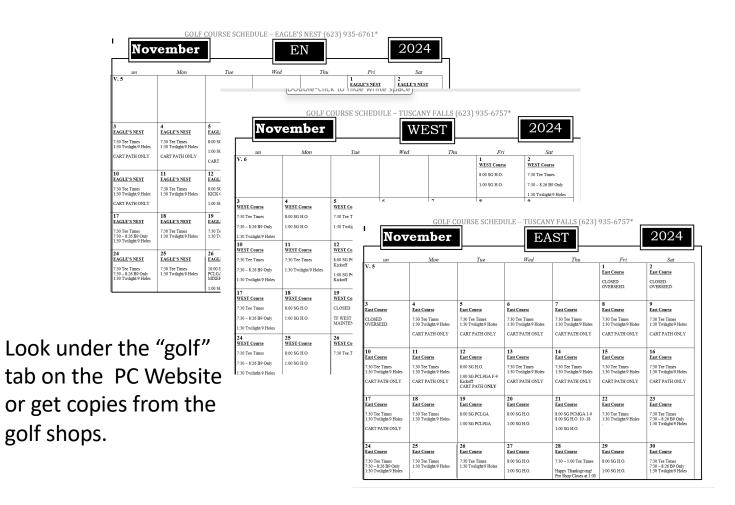
Request vs. booking

Tee sheets come out 4 days ahead of the play date.

If the tee sheet is out, make a booking. Go on Chelsea, select "Booking," find an open spot and put yourself or your group in. Done! You have a tee time.

Prior to tee sheet release, complete a tee time request. Here's how:

Before you start, get the calendars.

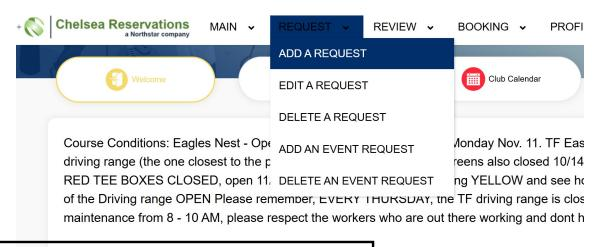


You want to play on Thursday November 21 at 9 am.

Step 1: Check the calendars

	21	21
	EAGLE'S NEST	East Course
	8:00 SG PCMGA	8:00 SG PCMGA 1-9 8:00 SG H.O. 10 -18
}	1:30 SG PCM9GA	1:00 SG H.O.
	21	
	WEST Course	Eagles Nest booked with League Play
	7:30 Tee Times	East has 9 holes booked in the morning with League Play and 9 holes are open for home
	1:30 Twilight/9 Holes	owners.
		West is available all day, with 9 hole times starting at 1:30.
	100	_

Step 2: Go into Chelsea system and click "add a request" under the request tab.



Pro Tip: The process is much easier on a computer than a phone. If you want to use your phone, ask staff how to reach the full site from the Chelsea app.

Step 2: Go into Chelsea system and click "add a request" under the request tab.

Step 3: Choose a course:

Set West as first choice, since it is the only one open at 9am.

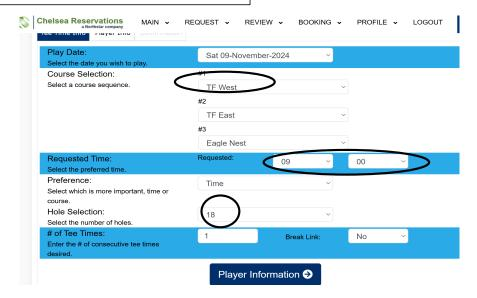
Also enter East and Eagles Nest in case the shotguns don't fill up and a spot might be open.

Pro Tip:
Always select all three courses
Always select time preference

Step 5: Select the desired time

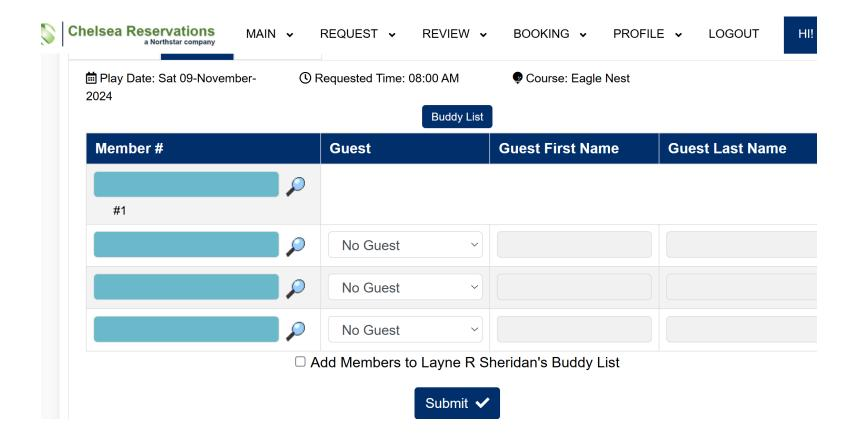
Step 6: Select 9 or 18 holes

If 9 holes, make sure you choose a time designated for 9 hole play.

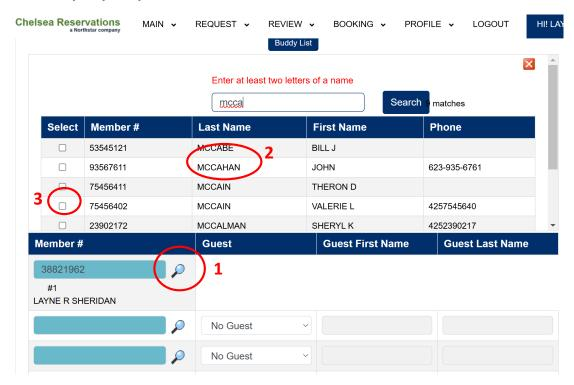


Step 5: Insert players

Enter homeowner number or use the search function

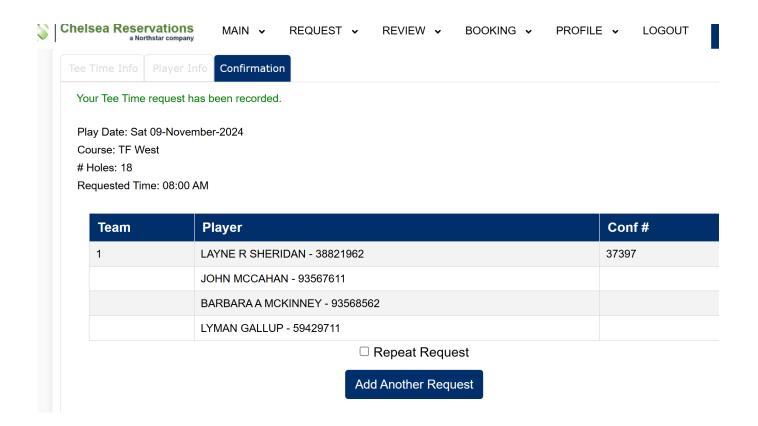


To use the search function: 1, click the magnifying glass and 2, type in a few letters of the player's name and 3, click on the name of the player you want to add.



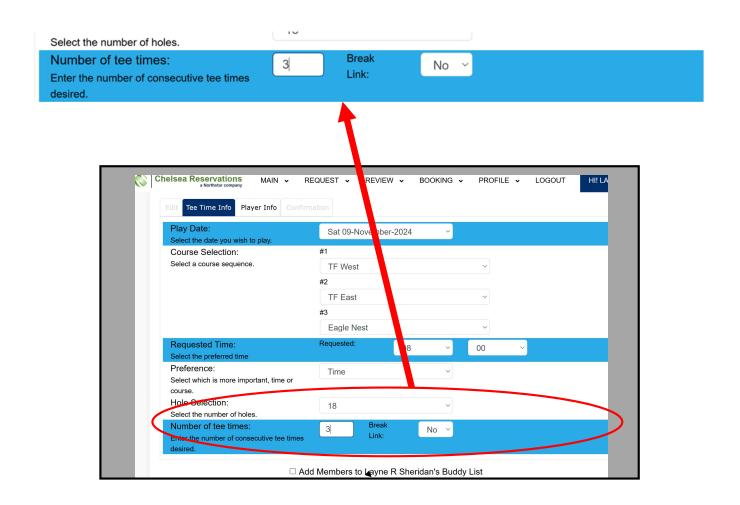
Step 7: After you add players, click submit.

Step 8: Review your confirmation

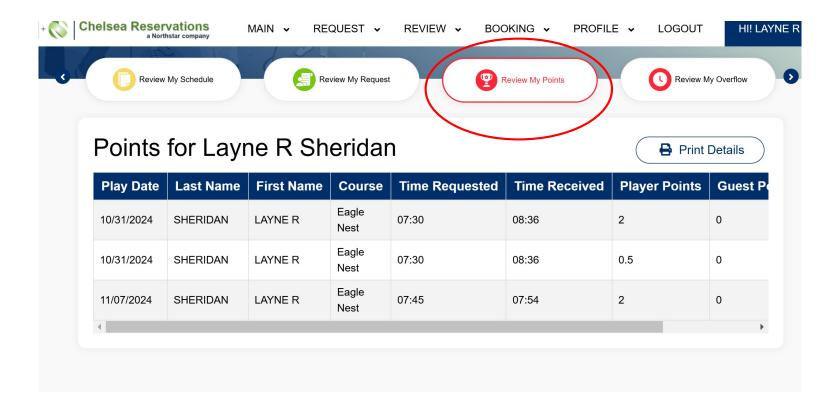


What if I have more than one group that would like to play together?

Enter the number of groups to link.

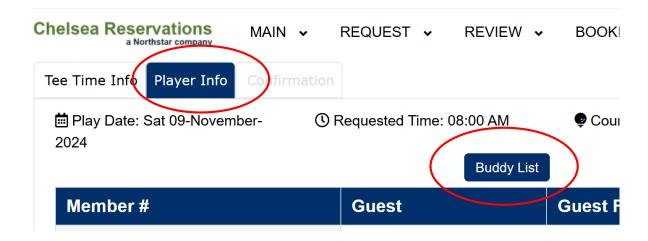


How do I know how many points I have?



How do I know how many points my buddies have?

- .On the request page, click player info
- .Click buddy list



Your buddies list shows how many points they have